<u>Class IX Chapter 8 – Quadrilaterals</u> <u>Maths</u>

Exercise 8.1 Question 1:

The angles of quadrilateral are in the ratio 3: 5: 9: 13. Find all the angles of the quadrilateral.

Answer:

Let the common ratio between the angles be x. Therefore, the angles will be 3x, 5x, 9x, and 13x respectively.

As the sum of all interior angles of a quadrilateral is 360°,

$$3x + 5x + 9x + 13x = 360^{\circ}$$
$$30x = 360^{\circ} x$$
$$= 12^{\circ}$$

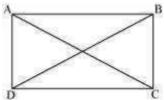
Hence, the angles are

$$3x = 3 \times 12 = 36^{\circ} 5x =$$
 $5 \times 12 = 60^{\circ}$
 $9x = 9 \times 12 = 108^{\circ} 13x =$

$13 \times 12 = 156^{\circ}$ Question 2:

If the diagonals of a parallelogram are equal, then show that it is a rectangle.

Answer:



Let ABCD be a parallelogram. To show that ABCD is a rectangle, we have to prove that one of its interior angles is 90°.

In $\triangle ABC$ and $\triangle DCB$,

AB = DC (Opposite sides of a parallelogram are equal)

BC = BC (Common)

AC = DB (Given)

∴ ΔABC ΔDCB (By SSS Congruence rule)

⇒∠ ∠

ABC = DCB

It is known that the sum of the measures of angles on the same side of transversal is 180°.

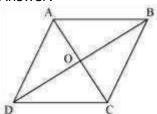
$$ABC + DCB = 180^{\circ} (AB \parallel CD)$$
 $\Rightarrow \angle ABC + \angle ABC = 180^{\circ}$
 $\Rightarrow 2\angle ABC = 180^{\circ}$
 $\Rightarrow ABC = 90^{\circ}$

Since ABCD is a parallelogram and one of its interior angles is 90°, ABCD is a rectangle.

Question 3:

Show that if the diagonals of a quadrilateral bisect each other at right angles, then it is a rhombus.

Answer:



Let ABCD be a quadrilateral, whose diagonals AC and BD bisect each other at right angle i.e., OA = OC, OB = OD, and $\angle AOB = \angle BOC = \angle COD = \angle AOD = 90^{\circ}$. To prove ABCD a rhombus, we have to prove ABCD is a parallelogram and all the sides of ABCD are equal.

In $\triangle AOD$ and $\triangle COD$,

OA = OC (Diagonals bisect each other)

 $\angle AOD = \angle COD (Given)$

OD = OD (Common)

∴ \triangle AOD \cong \triangle COD (By SAS congruence rule)

∴ AD = CD (1)

Similarly, it can be proved that

AD = AB and CD = BC (2)

From equations (1) and (2),

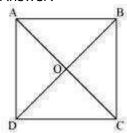
$$AB = BC = CD = AD$$

Since opposite sides of quadrilateral ABCD are equal, it can be said that ABCD is a parallelogram. Since all sides of a parallelogram ABCD are equal, it can be said that ABCD is a rhombus.

Question 4:

Show that the diagonals of a square are equal and bisect each other at right angles.

Answer:



Let ABCD be a square. Let the diagonals AC and BD intersect each other at a point O. To prove that the diagonals of a square are equal and bisect each other at right angles, we have to prove AC = BD, OA = OC, OB = OD, and \angle AOB = 90°.

In \triangle ABC and \triangle DCB,

AB = DC (Sides of a square are equal to each other)

 $\angle ABC = \angle DCB$ (All interior angles are of 90°)

BC = CB (Common side)

 \triangle \triangle ABC \cong \triangle DCB (By SAS congruency)

AC = DB (By CPCT)

Hence, the diagonals of a square are equal in length.

In $\triangle AOB$ and $\triangle COD$,

```
\angle AOB \angle COD (Vertically opposite angles)
```

 \angle ABO \angle CDO (Alternate interior angles)

$$\angle$$
 AO = CO and OB = OD (By CPCT)

Hence, the diagonals of a square bisect each other.

In $\triangle AOB$ and $\triangle COB$,

As we had proved that diagonals bisect each other, therefore,

AO = CO

AB = CB (Sides of a square are equal)

$$BO = BO (Common)$$

∠ ΔAOB ΔCOB (By SSS congruency)

However, AOB + ∠COB = 180° (Linear pair)

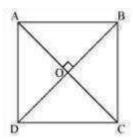
$$\angle$$
 AOB = 180° 2

Hence, the diagonals of a square bisect each other at right angles.

Question 5:

Show that if the diagonals of a quadrilateral are equal and bisect each other at right angles, then it is a square.

Answer:



Let us consider a quadrilateral ABCD in which the diagonals AC and BD intersect each other at O. It is given that the diagonals of ABCD are equal and bisect each other at right angles. Therefore, AC = BD, OA = OC, OB = OD, and $\angle AOB = \angle BOC = \angle COD$

 \angle AOD = = 90°. To prove ABCD is a square, we have to prove that ABCD is a parallelogram, AB = BC = CD = AD, and one of its interior angles is 90°.

In $\triangle AOB$ and $\triangle COD$,

AO = CO (Diagonals bisect each other)

OB = OD (Diagonals bisect each other)

 $\angle AOB \qquad \angle = COD \text{ (Vertically opposite angles)}$

∠ ΔAOB ΔCOD (SAS congruence rule)

∠ AB = CD (By CPCT) ... (1)

And, $OAB = \angle OCD$ (By CPCT) However, these are alternate interior angles for line AB and CD and alternate interior angles are equal to each other only when the two lines are parallel. $\angle AB \parallel CD \ldots (2)$

From equations (1) and (2), we obtain ABCD is a parallelogram.

In $\triangle AOD$ and $\triangle COD$,

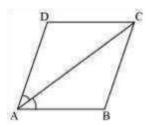
```
AO = CO (Diagonals bisect each other)
\angle AOD = \angle COD (Given that each is 90°)
OD = OD (Common)
∠ ∆AOD ∠ ∆COD (SAS congruence rule)
∠ AD = DC ... (3)
However, AD = BC and AB = CD (Opposite sides of parallelogram ABCD)
\angle AB = BC = CD = DA
Therefore, all the sides of quadrilateral ABCD are equal to each other.
In \triangleADC and \triangleBCD,
AD = BC (Already proved)
AC = BD (Given)
DC = CD (Common)
∠ ΔADC ΔBCD (SSS Congruence rule)
\angle ADC = BCD (By CPCT)
However, ADC + \angle BCD = 180^{\circ} (Co-interior angles)
\angle \angle ADC + \overline{ADC} = 180°
∠ ∠ 2 ADC = 180°
         ADC = 90° One of the interior angles of quadrilateral ABCD
is a right angle.
```

Thus, we have obtained that ABCD is a parallelogram, AB = BC = CD = AD and one of its interior angles is 90°. Therefore, ABCD is a square.

Question 6:

Diagonal AC of a parallelogram ABCD bisects $\angle A$ (see the given figure). Show that i) It bisects $\angle C$ also, (

(ii) ABCD is a rhombus.



Answer:

(i) ABCD is a parallelogram.

∠ D'AC = BCA (Alternate interior angles) ... (1)

And, $\not EAC = D\not CA$ (Alternate interior angles) ... (2) However, it is given that AC bisects $\angle A$.

$$\angle$$
 \angle DAC = \angle BAC ... (3)

From equations (1), (2), and (3), we obtain

$$\angle$$
 DCA = BCA

Hence, AC bisects C.

(ii)From equation (4), we obtain

$$\angle DAC = \angle DCA$$

∠ DA = DC (Side opposite to equal angles are equal)

However, DA = BC and AB = CD (Opposite sides of a parallelogram)

$$\angle$$
 AB = BC = CD = DA Hence, ABCD

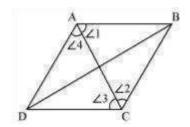
is a rhombus.

Question 7:

ABCD is a rhombus. Show that diagonal AC bisects ∠A as well as ∠C and diagonal

BD bisects $\angle B$ as well as $\angle D$.

Answer:



Let us join AC.

In ΔABC,

BC = AB (Sides of a rhombus are equal to each other)

∠1/= 2 (Angles opposite to equal sides of a triangle are equal)

However, f = 3 (Alternate interior angles for parallel lines AB and CD)

[∠]2[′]= 3 [∠]

Therefore, AC bisects ∠C.

Also, 2 = 4 (Alternate interior angles for || lines BC and DA)

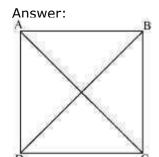
Therefore, AC bisects ZA.

Similarly, it can be proved that BD bisects ∠B and ∠D as well.

Question 8:

ABCD is a rectangle in which diagonal AC bisects A as well as C. Show that:

i) ABCD is a square (ii) diagonal BD bisects B as (well as D.



(i) It is given that ABCD is a rectangle. $\angle \angle A = \angle C$

$$\Rightarrow \frac{1}{2} \angle A = \frac{1}{2} \angle C$$

$$\Rightarrow \angle DAC = \angle DCA \qquad (AC \text{ bisects } \angle A \text{ and } \angle C)$$

CD = DA (Sides opposite to equal angles are also equal)

However, DA = BC and AB = CD (Opposite sides of a rectangle are equal)

$$\angle$$
 AB = BC = CD = DA

ABCD is a rectangle and all of its sides are equal.

Hence, ABCD is a square.

(ii) Let us join BD.

In ΔBCD,

BC = CD (Sides of a square are equal to each other)

 \angle CDB = \angle BD (Angles opposite to equal sides are equal)

However, $\angle DB = \angle ABD$ (Alternate interior angles for AB || CD)

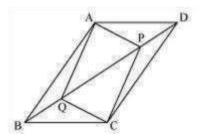
4 BD bisects B.

Also, $\angle BD = ADB$ (Alternate interior angles for BC || AD)

BD bisects b.

Question 9:

In parallelogram ABCD, two points P and Q are taken on diagonal BD such that DP = BQ (see the given figure). Show that:



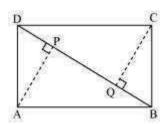
```
i) ΔAPD ∠ ΔCQB (
(ii) AP = CQ iii)
ΔAQB ∠ ΔCPD (
(iv) AQ = CP(v) APCQ is a parallelogram Answer:
 (i) In \triangle APD and \triangle CQB,
\angle ADP = \angle CBQ (Alternate interior angles for BC || AD)
AD = CB (Opposite sides of parallelogram ABCD)
DP = BQ (Given)
∠ ΔAPD ∠ ΔCQB (Using SAS congruence rule) ii)
As we had observed that \triangle APD \angle \triangle CQB, (
\angle AP = CQ (CPCT)
(iii) In \triangle AQB and \triangle CPD,
\angle ABQ = \angle CDP (Alternate interior angles for AB || CD)
AB = CD (Opposite sides of parallelogram ABCD)
BQ = DP (Given)
∠ ΔAQB ∠ ΔCPD (Using SAS congruence rule) iv)
As we had observed that \triangle AQB \angle \triangle CPD, (
\angle AQ = CP (CPCT)
(v) From the result obtained in (ii) and (iv),
AQ = CP and AP = CQ
```

Since opposite sides in quadrilateral APCQ are equal

to each other, APCQ is a parallelogram.

Question 10:

ABCD is a parallelogram and AP and CQ are perpendiculars from vertices A and C on diagonal BD (See the given figure). Show that



- i) ΔAPB ∠ ΔCQD (
- (ii) AP = CQ Answer:
- (i) In $\triangle APB$ and $\triangle CQD$,

$$\angle APB = \angle CQD (Each 90^{\circ})$$

AB = CD (Opposite sides of parallelogram ABCD) \(ABP \)

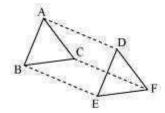
= €DQ (Alternate interior angles for AB || CD)

 $^{\angle}$ \triangle APB \angle \triangle CQD (By AAS congruency)

(ii) By using the above result

 $\triangle APB \angle \triangle CQD$, we obtain

AP = CQ (By CPCT) Question 11: In \triangle ABC and \triangle DEF, AB = DE, AB || DE, BC = EF and BC || EF. Vertices A, B and C are joined to vertices D, E and F respectively (see the given figure). Show that



- (i) Quadrilateral ABED is a parallelogram (ii) Quadrilateral BEFC is a parallelogram
- (iii) AD || CF and AD = CF
- (iv) Quadrilateral ACFD is a parallelogram
- (v) AC = DF vi) \triangle ABC \angle \triangle DEF. (

Answer:

(i) It is given that AB = DE and AB || DE.

If two opposite sides of a quadrilateral are equal and parallel to each other, then it will be a parallelogram.

Therefore, quadrilateral ABED is a parallelogram.

(ii) Again, BC = EF and BC || EF

Therefore, quadrilateral BCEF is a parallelogram.

(iii) As we had observed that ABED and BEFC are parallelograms, therefore

 $AD = BE \text{ and } AD \parallel BE$

(Opposite sides of a parallelogram are equal and parallel)

And, BE = CF and BE || CF

(Opposite sides of a parallelogram are equal and parallel) \angle

 $AD = CF \text{ and } AD \mid\mid CF$

- (iv) As we had observed that one pair of opposite sides (AD and CF) of quadrilateral ACFD are equal and parallel to each other, therefore, it is a parallelogram.
- (v) As ACFD is a parallelogram, therefore, the pair of opposite sides will be equal and parallel to each other.

(vi) \triangle ABC and \triangle DEF, AB = DE (Given)

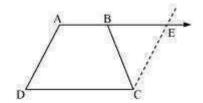
$$BC = EF (Given)$$

 $AC = DF (ACFD is a parallelogram) \angle \Delta ABC$

∠ ∆DEF (By SSS congruence rule)

Question 12:

ABCD is a trapezium in which AB \parallel CD and AD = BC (see the given figure). Show that



i)
$$\angle A = \angle B$$
 (ii)

$$\angle C = \angle D$$
 (iii)

ΔABC ∠ ΔBAD (

(iv) diagonal AC = diagonal BD

[Hint: Extend AB and draw a line through C parallel to DA intersecting AB produced at E.]

Answer:

Let us extend AB. Then, draw a line through C, which is parallel to AD, intersecting AE at point E. It is clear that AECD is a parallelogram.

(i) AD = CE (Opposite sides of parallelogram AECD)

However, AD = BC (Given)

Therefore, BC = CE

ZCEB = ZCBE (Angle opposite to equal sides are also equal)

Consider parallel lines AD and CE. AE is the transversal line for them.

$$\angle A + CEB = 180^{\circ}$$
 (Angles on the same side of transversal)

$$\angle A + \angle BE = 180^{\circ}$$
 (Using the relation $\angle CEB = \angle CBE$) ... (1)

However,
$$B + CBE = 180^{\circ}$$
 (Linear pair angles) ... (2)

From equations (1) and (2), we obtain $\angle A$

 $\angle A + D = 180^{\circ}$ (Angles on the same side of the transversal)

Also, $\angle + B \neq 180^{\circ}$ (Angles on the same side of the transversal)

However, A = B [Using the result obtained in (i)] $\angle C = D$

(iii) In \triangle ABC and \triangle BAD,

AB = BA (Common side)

$$BC = AD (Given)$$

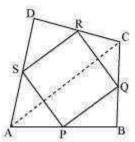
 $\angle B = A \angle (Proved before)$

∠ ΔABC ΔBAD (SAS congruence rule)

(iv) We had observed that, $\triangle ABC \angle \triangle BAD$

 \angle AC = BD (By CPCT)

ABCD is a quadrilateral in which P, Q, R and S are mid-points of the sides AB, BC, CD and DA (see the given figure). AC is a diagonal. Show that:



 $\frac{1}{2}$

- (i) $SR \parallel AC$ and SR = AC
- (ii) PQ = SR
- (iii) PQRS is a parallelogram.

Answer:

(i) In \triangle ADC, S and R are the mid-points of sides AD and CD respectively. In a triangle, the line segment joining the mid-points of any two sides of the triangle is parallel to the third side and is half of it.

$$\angle$$
 SR || AC and SR = $\frac{1}{2}$ AC ... (1)

(ii) In \triangle ABC, P and Q are mid-points of sides AB and BC respectively. Therefore, by using mid-point theorem,

PQ || AC and PQ =
$$\frac{1}{2}$$
 AC ... (2)

Using equations (1) and (2), we obtain

PQ || SR and PQ = SR ... (3)
$$\angle$$

$$PQ = SR$$

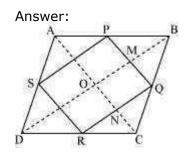
(iii) From equation (3), we obtained

 $PQ \parallel SR \text{ and } PQ = SR$

Clearly, one pair of opposite sides of quadrilateral PQRS is parallel and equal. Hence, PQRS is a parallelogram.

Question 2:

ABCD is a rhombus and P, Q, R and S are the mid-points of the sides AB, BC, CD and DA respectively. Show that the quadrilateral PQRS is a rectangle.



In $\triangle ABC$, P and Q are the mid-points of sides AB and BC respectively.

AC (Using mid-point theorem) ... (1)

 \angle PQ || AC and PQ = $\frac{1}{2}$ \angle (2) In ΔADC,

RS || AC and RS = $\frac{1}{2}$ AC (Using mid-point theorem)

R and S are the mid-points of CD and AD

. . .

respectively.

From equations (1) and (2), we obtain

 $PQ \parallel RS$ and PQ = RS

Since in quadrilateral PQRS, one pair of opposite sides is equal and parallel to each other, it is a parallelogram.

Let the diagonals of rhombus ABCD intersect each other at point O.

In quadrilateral OMQN,

•••

Therefore, OMQN is a parallelogram.

$$\angle$$
 \angle MQN = NOM

However, \angle NOM = 90° (Diagonals of a rhombus are perpendicular to each other) \angle PQR = 90°

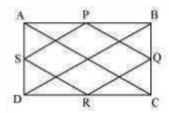
Clearly, PQRS is a parallelogram having one of its interior angles as 90°.

Hence, PQRS is a rectangle.

Question 3:

ABCD is a rectangle and P, Q, R and S are mid-points of the sides AB, BC, CD and DA respectively. Show that the quadrilateral PQRS is a rhombus.

Answer:



Let us join AC and BD.

In ΔABC,

P and Q are the mid-points of AB and BC respectively.

$$\angle$$
 PQ || AC and $\frac{1}{2}$ PQ = AC (Mid-point theorem) ... (1) Similarly in

ΔADC,

SR || AC and SR = AC (Mid-point theorem) ... (2)

Clearly, PQ || SR and PQ = SR

Since in quadrilateral PQRS, one pair of opposite sides is equal and parallel to each other, it is a parallelogram.

 \angle PS || QR and PS = QR (Opposite sides of parallelogram)... (3)

In ΔBCD , Q and R are the mid-points of side BC and CD respectively.

$$\angle$$
 QR || BD and QR = $\frac{1}{2}$ BD (Mid-point theorem) ... (4)

However, the diagonals of a rectangle are equal. \angle

$$AC = BD ...(5)$$

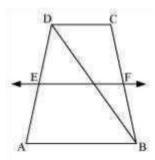
By using equation (1), (2), (3), (4), and (5), we obtain PQ = QR = SR = PS Therefore, PQRS is a rhombus.

Question 4:

ABCD is a trapezium in which AB || DC, BD is a diagonal and E is the mid - point of AD.

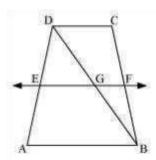
A line is drawn through E parallel to AB intersecting BC at F (see the given figure).

Show that F is the mid-point of BC.



Answer:

Let EF intersect DB at G.



By converse of mid-point theorem, we know that a line drawn through the mid-point of any side of a triangle and parallel to another side, bisects the third side.

In ΔABD,

EF || AB and E is the mid-point of AD.

Therefore, G will be the mid-point of DB.

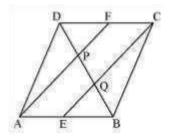
As EF || AB and AB || CD,

∠ EF || CD (Two lines parallel to the same line are parallel to each other)

In Δ BCD, GF || CD and G is the mid-point of line BD. Therefore, by using converse of mid-point theorem, F is the mid-point of BC.

Question 5:

In a parallelogram ABCD, E and F are the mid-points of sides AB and CD respectively (see the given figure). Show that the line segments AF and EC trisect the diagonal BD.



Answer:

ABCD is a parallelogram.

∠AB || CD

And hence, AE || FC

Again, AB = CD (Opposite sides of parallelogram ABCD)

$$\frac{1}{2}$$
 $AB = CE$

AE = FC (E and F are mid-points of side AB and CD)

In quadrilateral AECF, one pair of opposite sides (AE and CF) is parallel and equal to each other. Therefore, AECF is a parallelogram. ∠ AF || EC (Opposite sides of a parallelogram)

In ΔDQC , F is the mid-point of side DC and FP || CQ (as AF || EC). Therefore, by using the converse of mid-point theorem, it can be said that P is the mid-point of

DQ.

$$\angle$$
 DP = PQ ... (1)

Similarly, in $\triangle APB$, E is the mid-point of side AB and EQ || AP (as AF || EC).

Therefore, by using the converse of mid-point theorem, it can be said that Q is the mid-point of PB.

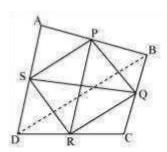
$$\angle$$
 PQ = QB ... (2)
From equations (1) and (2), DP = PQ = BQ

Hence, the line segments AF and EC trisect the diagonal BD.

Question 6:

Show that the line segments joining the mid-points of the opposite sides of a quadrilateral bisect each other.

Answer:



Let ABCD is a quadrilateral in which P, Q, R, and S are the mid-points of sides AB, BC, CD, and DA respectively. Join PQ, QR, RS, SP, and BD.

In $\triangle ABD$, S and P are the mid-points of AD and AB respectively. Therefore, by using mid-point theorem, it can be said that

SP || BD and SP
$$\frac{1}{2}$$
 = BD ... (1)
Similarly in Δ BCD, $\frac{1}{2}$ QR || BD and QR = BD ... (2)
From equations (1) and (2), we obtain

In quadrilateral SPQR, one pair of opposite sides is equal and parallel to each other.

Therefore, SPQR is a parallelogram.

 $SP \parallel QR$ and SP = QR

We know that diagonals of a parallelogram bisect each other.

Hence, PR and QS bisect each other.

Question 7:

ABC is a triangle right angled at C. A line through the mid-point M of hypotenuse AB and parallel to BC intersects AC at D. Show that

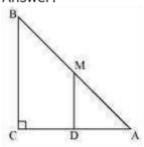
(i) D is the mid-point of AC

iį) MD∠ AC

$$CM = MA = \frac{1}{2}AB$$

(iii)

Answer:



(i) In ΔABC,

It is given that M is the mid-point of AB and MD || BC.

Therefore, D is the mid-point of AC. (Converse of mid-point theorem)

(ii) As DM || CB and AC is a transversal line for them, therefore,

$$\angle$$
 MDC + \angle DCB = 180° (Co-interior angles)

$$\angle$$
 MDC + 90° = 180°

(iii) Join MC.

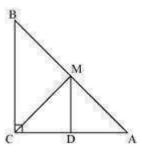
In \triangle AMD and \triangle CMD,

AD = CD (D is the mid-point of side AC) ADM = \angle CDM (Each 90°)

DM = DM (Common)

∠ ΔAMD ∠ ΔCMD (By SAS

Therefore, AM = CM (By CPCT)



congruence rule)

 $\frac{1}{2}$ However, AM = AB (M is the mid-point of AB)

Therefore, it can be said that

CM = AM =